Name: _				_
Instruct	or.			

## Math 10120, Final December 18, 2014

• The Honor Code is in effect for this examination. All work is to be your own. **Honor Pledge:** As a member of the Notre Dame community, I will not participate in nor tolerate academic dishonesty.

Signature:	<u>:</u>

- Please turn off all cellphones and electronic devices.
- Calculators are allowed.
- The exam lasts for 2 hours.
- Be sure that your name and instructor's name are on the front page of your exam.
- Be sure that you have all 19 pages of the test.

1.	(a)	(b)	(c)	(d)	(e)	17.	(a)	(b)	(c)	(d)	(e)
2.	(a)	(b)	(c)	(d)	(e)	18.	(a)	(b)	(c)	(d)	(e)
3.	(a)	(b)	(c)	(d)	(e)	19.	(a)	(b)	(c)	(d)	(e)
4.	(a)	(b)	(c)	(d)	(e)	20.	(a)	(b)	(c)	(d)	(e)
5.	(a)	(b)	(c)	(d)	(e)	21.	(a)	(b)	(c)	(d)	(e)
6.	(a)	(b)	(c)	(d)	(e)	22.	(a)	(b)	(c)	(d)	(e)
7.	(a)	(b)	(c)	(d)	(e)	23.	(a)	(b)	(c)	(d)	(e)
8.	(a)	(b)	(c) 5	(d)	(e)	24.	(a)	(b)	<sub>14</sub> (c)	(d)	(e)
9.	(a)	(b)	(c)	(d)	(e)				15		
10.	(a)	(b)	(c) 6	(d)	(e)	25. 26.	(a) (a)	(b) (b)	(c) (c)	(d) (d)	(e) (e)
11.	(a)	(b)	(c)	(d)	(e)				16		
12.	(a)	(b)	(c) 7	(d)	(e)	27. 28.	(a) (a)	(b) (b)	(c) (c)	(d) (d)	(e) (e)
13.	(a)	(b)	(c)	(d)	(e)				17		
14.	(a)	(b)	(c)	(d)	(e)	29. 30.	(a) (a)	(b)	(c) (c)	(d) (d)	(e) (e)
15.	(a)	(b)	(c)	(d)	(e)		•••••		18		•••••
16.	(a)	(b)	(c)	(d)	(e)						

Please	do NOT write in this box.
Total	

- 1.(5pts) A vegetarian deli offers 5 different types of bread, 7 types of vegetables and 3 cheeses. A sandwich must have one bread and at least one cheese or one vegetable. It can have up to all 3 cheeses and all 7 vegetables. How many sandwich options does this deli offer?
  - (a) 1,560
- (b) 32,736
- (c) 1,275
- (d) 5,115
- (e) 1,530

- 2.(5pts) When ordering a burger at Netty's Famous Burger's in Sydney, you must first choose one type of meat from pork or beef. You then choose a subset of the seven optional fillings, tomato, lettuce, egg, bacon, cheese, pineapple and cooked onions for your burger. After you have chosen your preferred subset of fillings, you choose one sauce from the five available sauces, BBQ, Sweet Chili, Hot Chili, Mustard and Netty's special sauce. If you wish to order a burger with at least one and at most two fillings, how many different burgers are possible?
  - (a) 280
- (b) 2,470
- (c) 560
- (d) 2,560
- (e) 370

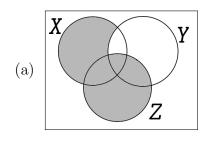
**3.**(5pts) Brigid has 15 books and is allowed to bring at most two on vacation. How many subsets of Brigid's fifteen books have at most two elements?

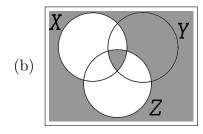
Note: no books is an option.

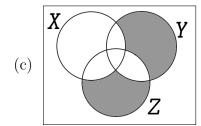
- (a) 121
- (b) 211
- (c) 46
- (d) 1,575
- (e) 1,574

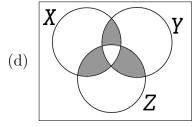
- 4.(5pts) A group of 11 alumni is visiting the Notre Dame campus and they want to have a photograph taken of them lined up in front of the Grotto. How many such photographs are possible? (A bystander will take the picture so all 11 get to be in it.)
  - (a) P(11, 11)
- (b) 11<sup>11</sup>
- (c)  $2^{11}$
- (d) C(11, 11)
- (e)  $11^2$

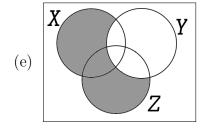
**5.**(5pts) Which Venn diagram below has  $(X \cup Z) \cap Y^c$  shaded?











- **6.**(5pts) A poker hand consists of a selection of 5 cards from a standard deck of 52 cards. There are 13 denominations, aces, kings, queens, ..., twos, and four suits, hearts, diamonds, spades and clubs in a standard deck. On an earlier exam we saw that there are 288 poker hands which have three aces and two cards which are not aces but which are of the same denomination. How many poker hands are there with 3 cards of one denomination and 2 of another?
  - (a) 288
- (b) 48
- (c) 156
- (d) 3,744
- (e) 286

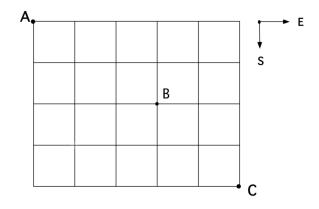
**7.**(5pts) The data given in the following stem and leaf plot shows the ages of all teachers at Statsville High School.

The mean age of the teachers at Statsville High is 44.2 years. What is the median age of the teachers at Statsville High?

- (a) 51.5
- (b) 49
- (c) Also 44.2
- (d) 45
- (e) None of the above

- 8.(5pts) A new disk array has six independent drives. Each disk holds a copy of the data on the other disks so all of the data can be recovered as long as one drive is still working. The array is to accompany an experiment where it will be unavailable for a year. The probability of failure within a year is 0.1 for each drive. Assuming that the failure of the various drives are independent of one other, what is the probability that at least one drive will still be working after one year?
  - (a) 0.0001
- (b) 0.99
- (c) 0.999999
- (d) 0.6
- (e) 0.4

**9.**(5pts) A street map of Mathland is shown below. If an Uber driver chooses a random route from A to C traveling south and east only, what is the probability that she will **not pass through the intersection at B**? (Rounded to 4 decimal places.)



- (a) 0.3492
- (b) 0.1746
- (c) 0.5238
- (d) 0.6349
- (e) 0.3969

10.(5pts) In a Math 10120 class thirty students took Quiz 6 which consisted of two multiple choice questions. Twenty six of them answered the first question correctly and twenty four of them answered the second question correctly. Each question is worth 5 points. Three students got a score of zero. How many students scored ten?

Hint: Use a Venn diagram.

- (a) 23
- (b) 18
- (c) 24
- (d) 20
- (e) 22

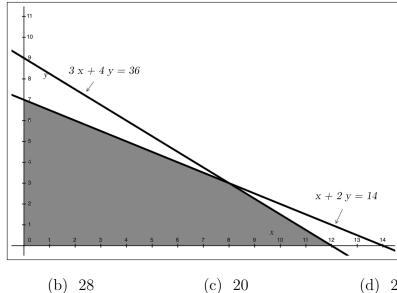
**11.**(5pts) A sample space consists of 9 simple outcomes  $\{x_1, x_2, x_3, x_4, x_5, x_6, x_7, x_8, x_9\}$ . The probabilities are

Pr(	$x_1$	$Pr(x_2)$	$Pr(x_3)$	$Pr(x_4)$	$Pr(x_5)$	$Pr(x_6)$	$Pr(x_7)$	$Pr(x_8)$	$\Pr(x_9)$
0	.04	0.06	0.08	0.13	0.13	0.15	0.17	0.22	0.02

What is  $Pr(\{x_1, x_9, x_7\})$ ?

- (a) 0.23
- (b) 0.57
- (c) 0.000136
- (d) 0.67
- (e) 0.34

12.(5pts) What is the maximum of the objective function 2x + 3y on the feasible set shown as the shaded region in the diagram below?



- (a) 14
- (e) No maximum of the objective function.

(d) 25

13.(5pts) A farmer has 20 acres of fields he can plant with either soybeans or corn. Each acre of corn takes 160 lbs of fertilizer and 60 lbs of pesticide. Each acre of soybeans takes 80 lbs of fertilizer and 120 lbs of pesticide. The farmer can get a contract to sell an acre of corn for \$2,000 per acre and an acre of soybeans for \$3,000 per acre. He has 1,600 lbs of fertilizer and 1,800 lbs of pesticide. The farmer wishes to maximize his net income. Suppose that C stands for acres of corn to plant and that S stands for acres of soybeans to plant. Which collection of constraints and objective functions below models this situation?

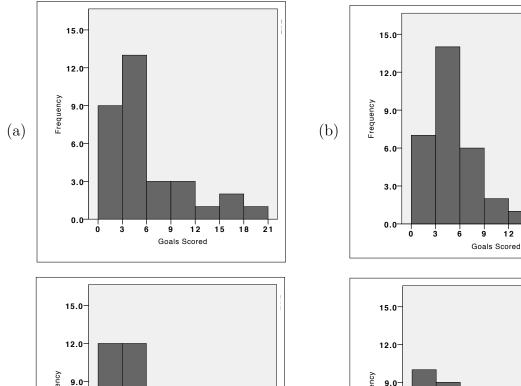
(a) 
$$\begin{array}{c|cccc} C>0 & S>0 \\ C+&S&\leqslant&20 \\ 60C+&120S&\leqslant&1800 \\ 160C+&80S&\leqslant&1600 \\ 2000C+&3000S \end{array}$$

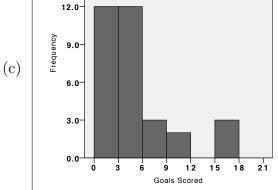
(b) 
$$\begin{array}{c|cccc} C \leqslant 0 & S \leqslant 0 \\ C & + & S \leqslant & 20 \\ 160C & + & 80S \leqslant & 1800 \\ 60C & + & 120S \leqslant & 1600 \\ 2000C & + & 3000S \end{array}$$

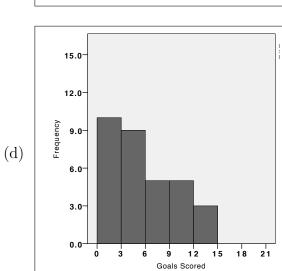
(c) 
$$\begin{vmatrix} C \geqslant 0 & S \geqslant 0 \\ C & + & S \leqslant 20 \\ 60C & + & 120S \leqslant 1800 \\ 160C & + & 80S \leqslant 1600 \\ 2000C & + & 3000S \end{vmatrix}$$

(e) 
$$\begin{array}{c|cccc} C \leqslant 0 & S \leqslant 0 \\ C & + & S \leqslant & 20 \\ 2000C & + & 3000S \leqslant & 1800 \\ 160C & + & 80S \leqslant & 1600 \\ 60C & + & 120S \end{array}$$

**14.**(5pts) The number of goals scored by the 32 teams in the 2014 world cup are shown below: 18, 15, 12, 11, 10, 8, 7, 7, 6, 6, 6, 5, 5, 5, 4, 4, 4, 4, 4, 4, 3, 3, 3, 3, 3, 3, 2, 2, 2, 2, 1, 1, 1. Which of the following is a histogram for the data?







12 15

(e) None of the above

15.(5pts) A sample of 10 students were asked how many text books they bought for the Fall semester and the results are shown in the table below:

No. of Books	Frequency
2	1
4	2
5	4
6	2
8	1

The sample average is  $\bar{x} = 5$ , what is the **sample** standard deviation (rounded to two decimal places)?

- (a) s = 1.1 (b) s = 2.12 (c) s = 3.1 (d) s = 1.56 (e) s = 2.44

- 16.(5pts) An experiment consists of rolling a pair of fair six sided dice. Let X denote the product of the two numbers which appear on the uppermost faces. What is Pr(X > 2)?

- (a)  $\frac{24}{36}$  (b)  $\frac{1}{36}$  (c)  $\frac{33}{36}$  (d)  $\frac{35}{36}$  (e)  $\frac{3}{36}$

- 17.(5pts) The rules of a carnival game are as follows:
  - The player pays \$1 to play the game.
  - The player then rolls a fair six-sided die.
  - If the number on the die is odd, the game is over and the player gets nothing back from the game attendant.
  - If the number on the die is even, the player draws a card randomly from a standard deck of 52 cards.
  - If the card drawn is an ace, the player receives \$100 from the attendant, otherwise, the game is over and the player gets nothing back from the game attendant.

What are the expected earnings for the player in this game (correct to 2 decimal places)?

- (a) \$3.81
- (b) \$2.85
- (c) -\$2.34
- (d) -\$1.56
- (e) \$1.56

- 18.(5pts) Hilary, who was very busy with Rowing Club activities, forgot to study for her finite math quiz. There are 4 multiple choice questions on the quiz and each question has 5 options for the answer. Hilary decides to randomly guess the answer to each question. What is the probability that Hilary will answer at least two questions correctly?
  - (a)  $1 6(0.2)^2(0.8)^2$

- (b)  $(0.8)^4 + 4(0.2)(0.8)^3$
- (c)  $1 [(0.8)^4 + 4(0.2)(0.8)^3]$
- (d)  $6(0.2)^2(0.8)^2$
- (e)  $1 \left[ (0.8)^4 + 4(0.2)(0.8)^3 + 6(0.2)^2(0.8)^2 \right]$

19.(5pts) Ten percent of the very large population of Medialand carry the LOL gene, strongly associated with random involuntary outbursts of laughter in those who carry the gene. Let X denote the number of people who carry the LOL gene in a random sample of size 20 chosen from the population of Medialand. Which of the following gives the expected value and standard deviation of X?

(a) 
$$E(X) = \sqrt{2}, \ \sigma(X) = \sqrt{\frac{9}{10}}$$

(b) 
$$E(X) = 2$$
,  $\sigma(X) = \sqrt{\frac{9}{10}}$ 

(c) 
$$E(X) = 2, \ \sigma(X) = \sqrt{2}$$

(d) 
$$E(X) = \sqrt{2}, \ \sigma(X) = \sqrt{\frac{18}{10}}$$

(e) 
$$E(X) = 2$$
,  $\sigma(X) = \sqrt{\frac{18}{10}}$ 

- **20.**(5pts) The lifetime (measured in miles covered) of car tires made by the Bad Year Tire Company is normally distributed with mean  $\mu = 30,000$  miles and standard deviation  $\sigma = 800$  miles. What is the probability that a tire chosen at random from those made by the Bad Year Tire Company will have a lifetime greater than 32,000 miles? (Tables for the standard normal distribution are attached at the end of your exam.)
  - (a) 0.0014
- (b) 0.0062
- (c) 0.9988
- (d) 0.9938
- (e) 0.1587

**21.**(5pts) Find the area under the standard normal curve between Z = -1 and Z = 3.5.

- (a) 0.6154
- (b) 0.1587
- (c) 0.9938
- (d) 0.8411
- (e) 0.9988

22.(5pts) The scores for a standardized test given in Florin in 1987 were normally distributed with mean 110 and standard deviation 15. What percentage of the scores were more than 2.5 standard deviations away from the mean?

- (a) 99.38%
- (b) 6.68%
- (c) 13.36%
- (d) 0.62%
- (e) 1.24%

**23.**(5pts) Ralph (R) and Connor (C) play a game where each one shows a number on a four sided die (with sides labelled 1, 2, 3 and 4) simultaneously. If the product of the numbers is even, Connor pays Ralph an amount equal to the sum of the two numbers shown. If the product of the numbers is odd, Ralph pays Connor an amount equal to the product of the numbers shown. Which of the following gives the payoff matrix (for R, with R as the row player) for this zero-sum game?

		1	2	3	4
	1	-2	3 4	-4	5
(a)	2 3	3		5	6
	3	-4	5	-6	7
	4	5	6	7	8

	1	_	9	4
1	-1	2	-3	4
2	2	4	6	8
3	-3	6	-9	12
4	4	8	12	16
	$\begin{array}{c} 1\\2\\3\\4 \end{array}$	$ \begin{array}{c cccc}  & 1 & -1 \\  & 2 & 2 \\  & 3 & -3 \\ \end{array} $	$ \begin{array}{c ccccccccccccccccccccccccccccccccccc$	$ \begin{array}{c ccccccccccccccccccccccccccccccccccc$

24.(5pts) The following matrix is the payoff matrix for the row player in a zero-sum game:

$$\left[\begin{array}{ccc}
1 & 2 & 2 \\
0 & 2 & 1 \\
-1 & -1 & 1
\end{array}\right]$$

Which of the following statements is true?

- (a) This game is strictly determined with a value of 1.
- (b) This optimal strategy for the row player in this game is to always play Row 3.
- (c) There are three saddle points in this matrix.
- (d) This game is strictly determined with a value of 2.
- (e) There are no saddle points in this matrix.

25.(5pts) Ciall (the column player) and Rory (the row player) play a zero-sum game, with payoff matrix for Rory given by

$$\left[\begin{array}{ccc}
2 & 0 & 4 \\
0 & -1 & 3 \\
1 & 2 & -1
\end{array}\right]$$

If Rory plays the mixed strategy  $\begin{bmatrix} .2 \\ .5 \end{bmatrix}$ , what is the expected payoff for Rory for the game?

- (a) 2.51
- (b) 3.83
- (c) 0.86
- (d) 1.12
- (e) 0.69

26.(5pts) Chandler (the column player) and Ross (the row player) play a zero-sum game, with payoff matrix for Ross given by

$$\begin{bmatrix} -1 & 2 \\ 3 & -2 \end{bmatrix}$$

If Ross always plays the mixed strategy [.3 .7], which of the following gives the best counterstrategy for Chandler?

- (a)  $\begin{bmatrix} .3 \\ .7 \end{bmatrix}$  (b)  $\begin{bmatrix} .5 \\ .5 \end{bmatrix}$  (c)  $\begin{bmatrix} 0 \\ 1 \end{bmatrix}$  (d)  $\begin{bmatrix} 1 \\ 0 \end{bmatrix}$  (e)  $\begin{bmatrix} .2 \\ .5 \end{bmatrix}$ ,

27.(5pts) Carol (the column player) and Raymond (the row player) play a zero-sum game. The pay-off matrix is a two by two matrix. If we denote Raymond's strategy by  $[p \ 1-p]$ , the equations of the strategy lines corresponding to Carol's mixed strategies are given by

$$y = 2 - 4p$$
 and  $y = p - 2$ 

Which of the following gives Raymond's optimal mixed strategy?

- (a)  $[ .4 \ .6 ]$  (b)  $[ .8 \ .2 ]$  (c)  $[ .2 \ .8 ]$  (d)  $[ .6 \ .4 ]$  (e)  $[ .5 \ .5 ]$

28.(5pts) Carlos (C) and Rosita (R) play a zero-sum game, with payoff matrix for Rosita given by

$$\begin{array}{c|cc} & C_1 & C_2 \\ \hline R_1 & 1 & 5 \\ R_2 & 7 & 2 \end{array}$$

What is Rosita's optimal mixed strategy for the game?

**Note:** The formulas given at the end of the exam may help.

- (a)  $\begin{bmatrix} \frac{5}{9} & \frac{4}{9} \end{bmatrix}$  (b)  $\begin{bmatrix} \frac{1}{2} & \frac{1}{2} \end{bmatrix}$  (c)  $\begin{bmatrix} \frac{2}{3} & \frac{1}{3} \end{bmatrix}$  (d)  $\begin{bmatrix} \frac{4}{9} & \frac{5}{9} \end{bmatrix}$  (e)  $\begin{bmatrix} \frac{1}{3} & \frac{2}{3} \end{bmatrix}$

**29.**(5pts) Cinderella (C) and Rapunzel (R) play a zero-sum game, with payoff matrix for Rapunzel given by

$$\begin{array}{c|cc} & C_1 & C_2 \\ \hline R_1 & 1 & 3 \\ R_2 & 4 & 1 \end{array}$$

Which of the following statements is true?

Note: The formulas given at the end of the exam may help.

- (a) This is a strictly determined game.
- (b) The value of this game is  $\nu = \frac{11}{5}$
- (c) If both player's play their optimal strategies for this game, Cinderella's expected payoff is  $\frac{1}{3}$ .
- (d) This is a fair game.
- (e) The value of this game is  $\nu = 1$

**30.**(5pts) Charlie (C) and Ruth (R) play a zero-sum game, with payoff matrix for Ruth given by

$$\begin{array}{c|cccc} & C_1 & C_2 & C_3 \\ \hline R_1 & 7 & -1 & -1 \\ R_2 & 7 & 2 & 3 \\ R_3 & 2 & 5 & 1 \\ \end{array}$$

Which of the following gives the optimal strategy for Ruth for this game?

**Hint:** You may need to reduce this matrix before applying the formulas given at the end of the exam.

(a)  $\begin{bmatrix} \frac{2}{5} & \frac{3}{5} & 0 \end{bmatrix}$  (b)  $\begin{bmatrix} 0 & \frac{4}{5} & \frac{1}{5} \end{bmatrix}$  (c)  $\begin{bmatrix} \frac{1}{5} & 0 & \frac{4}{5} \end{bmatrix}$  (d)  $\begin{bmatrix} 0 & \frac{3}{5} & \frac{2}{5} \end{bmatrix}$  (e)  $\begin{bmatrix} \frac{4}{5} & \frac{1}{5} & 0 \end{bmatrix}$ 

19. Initials:

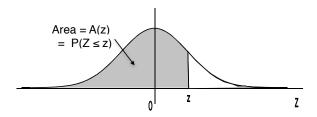
For  $2 \times 2$  payoff matrix

$$\frac{\begin{vmatrix} C_1 & C_2 \\ R_1 & a & b \end{vmatrix}}{R_2 \begin{vmatrix} c & d \\ c & d \end{vmatrix}}$$

$$p = \frac{d-c}{(a+d)-(b+c)}$$

$$q = \frac{d-b}{(a+d)-(b+c)}$$

$$\nu = \frac{ad-bc}{(a+d)-(b+c)}$$
Areas under the Standard Normal Curve



z A(z)	$z \qquad A(z)$	z A(z)	z A(z)	z A(z)
-3.50 .0002	-2.00 .0228	50 $.3085$	1.00 .8413	2.50 .9938
-3.45 .0003	-1.95 .0256	45 $.3264$	1.05 .8531	2.55 .9946
-3.40 .0003	-1.90 .0287	40 $.3446$	1.10 .8643	2.60 .9953
-3.35 .0004	-1.85 .0322	35 $.3632$	1.15 .8749	2.65 $.9960$
-3.30 $.0005$	-1.80 .0359	30 $.3821$	1.20 .8849	2.70  .9965
-3.25 .0006	-1.75 .0401	25 $.4013$	1.25 .8944	2.75  .9970
-3.20 .0007	-1.70 .0446	20 $.4207$	1.30 .9032	2.80  .9974
-3.15 .0008	-1.65 $.0495$	15 $.4404$	1.35 .9115	2.85 .9978
-3.10 .0010	-1.60 $.0548$	10 $.4602$	1.40 .9192	2.90 .9981
-3.05 .0011	-1.55 .0606	05 $.4801$	1.45 .9265	2.95 $.9984$
-3.00 .0013	-1.50 .0668	.00 .5000	1.50 .9332	3.00 .9987
-2.95 .0016	-1.45 .0735	.05 .5199	1.55 .9394	3.05 $.9989$
-2.90 .0019	-1.40 .0808	.10 .5398	1.60 .9452	3.10 .9990
-2.85 .0022	-1.35 $.0885$	.15 .5596	1.65 .9505	3.15 $.9992$
-2.80 .0026	-1.30 .0968	.20 .5793	1.70 .9554	3.20 .9993
-2.75 .0030	-1.25 .1056	.25 .5987	1.75 .9599	3.25 $.9994$
-2.70 .0035	-1.20 .1151	.30 .6179	1.80 .9641	3.30 .9995
-2.65 .0040	-1.15 .1251	.35 .6368	1.85 .9678	3.35 $.9996$
-2.60 .0047	-1.10 .1357	.40 .6554	1.90 .9713	3.40 .9997
-2.55 $.0054$	-1.05 .1469	.45 .6736	1.95 .9744	3.45  .9997
-2.50 .0062	-1.00 .1587	.50 .6915	2.00 .9772	3.50 .9998
-2.45 .0071	95 .1711	.55 .7088	2.05 .9798	
-2.40 .0082	90 $.1841$	.60 .7257	2.10 .9821	
-2.35 .0094	85 $.1977$	.65 .7422	2.15 .9842	
-2.30 .0107	80 .2119	.70 .7580	2.20 .9861	
-2.25 .0122	75 $.2266$	.75 .7734	2.25 .9878	
-2.20 .0139	70 $.2420$	.80 .7881	2.30 .9893	
-2.15 .0158	65 $.2578$	.85 .8023	2.35 .9906	
-2.10 .0179	60 .2743	.90 .8159	2.40 .9918	
-2.05 .0202	55 $.2912$	.95 .8289	2.45 .9929	